

Next generation industrial controller









DeviceNet

Automation Solutions by Hitachi



HX Series – IoT Enabled

The new Hitachi HX series PAC Controller combines powerful features and efficiency to meet the demands of a global supply chain in manufacturing industries. In addition, HX series is already prepared for the next generation requirements in automation thanks to its IoT capabilities. Manufacturing & service innovations can be achieved with integrated functions and seamless connectivity from field machine level to cloud services.

Open standards

The Hitachi HX Series supports global manufacturing by standardized programming with 5 programming languages compatible with the IEC61131-3 international standard. The integrated EtherCAT master function (industrial open network) enables interconnection of a wide range of devices. Seamless data transfer from field level to cloud is achieved via OPC-Unified Architecture.

Improved processing speed

Through the effective combination of the recently developed high-performance CPU with CODESYS software, Hitachi provides sequential control (logic) and motion control on one CPU platform with very fast execution speed.

Simple & easy design environment

Next generation HX Series models are designed to provide the functionality as PAC Controller (Programmable Automation Controller) which is considered as evolution of both PLC & IPC. This enables users to achieve lower TCO (Total cost of ownership) through space reduction, lower installation, development and maintenance costs.

COMMUNICATION MOTION CONTROL SEQUENTIAL CONTROL

Integrated network communication and core controls required for automated machines & production facilities

- Compatibility with IEC61131-3
- Local data logging by transmitting data to SD memory
- OPC-UA ERP coordination, MES connection, SCADA system
- Information system Ethernet (TCP/IP), IP communication, web supports
- EtherCAT motion control (Multi axes I/O control via EtherCAT)
- Supporting field networks*





*Some network requires combination use with master module.

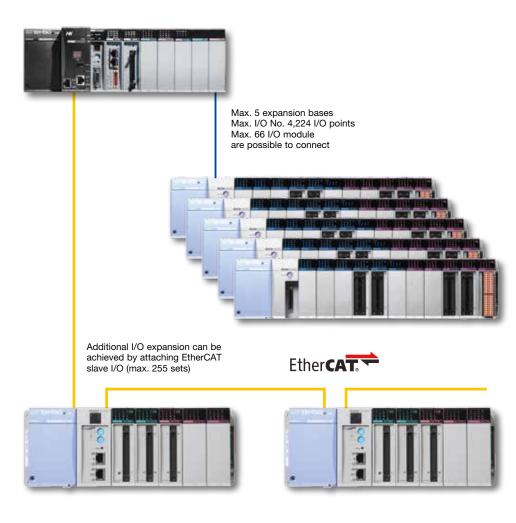


General Overview

Flexible expansion

The functionality of the HX CPU can be expanded by adding various modules.

- Digital I/O
- Analogue I/O
- Special Function Modules



Model Line-up

NE

17

E0

	Physical features			Functional features			
Standard Model	Programming, Data memory 8MB	Ethernet Ports 2	USB		EtherCAT Master		
Full Function Model	Programming, Data memory 16MB	Ethernet Ports 3	USB SD	Serial comm. RS-485	EtherCAT Master		
Motion Model	Programming, Data memory 8MB	Ethernet Ports 2	USB		EtherCAT Master	Soft Motion	
CNC Motion Model	Programming, Data memory 16MB	Ethernet Ports 3	USB SD	Serial comm. RS-485	EtherCAT Master	Soft Motion	CNC (G code)
Redundant Model	Programming, Data memory 16MB	Ethernet Ports 3	USB SD	Serial comm. RS-485	EtherCAT Master	CPU Redundancy	

Specifications of Standard Features

Item		Standard Model HX-CP1S08	Full Function Model HX-CP1H16	Motion Model HX-CP1S08M	CNC Motion Model HX-CP1H16M	Redundant Model HX-CP1H16R		
User program memory		8 MB	16 MB	8 MB	16 MB			
Data memory (non-retain)		8 MB	16 MB	8 MB	16 MB			
Data memory (retain)		0.5MB						
Max. number of e	expansion bases			5				
Available expans	ion cables	0.5 m, 1 m, 2 m						
Max. expansion d	listance	Max. 2 m between bases, total max. 8 m						
Max. number of L	/0 modules per base	Max. 11 (excl. power supply module and CPU module)						
Maximum I/O (us	ing 64 point I/O module)			4,224 I/0s				
Drococina	Bit operation (min.)			1.0 ns				
Processing time	Double-precision floating point (min.)	6.6 ns						
Programming lan	guages	IEC61	131-3 compliant 5 languag	es (LD/FBD/SFC/IL/ST) -	⊢ CFC (Continuous Function	n Chart)		
I/O updating cycl	e			Refresh processing				
	OPC-UA	✓	✓	✓	✓	\checkmark		
	Web visualization	-	✓	-	\checkmark	\checkmark		
	NTP (network time protocol)	✓	✓	\checkmark	✓	\checkmark		
	FTP Server	\checkmark	✓	\checkmark	\checkmark	\checkmark		
	EtherCAT Master	\checkmark	✓	\checkmark	\checkmark	\checkmark		
	(communication cycle)			min. 1ms				
Available	Modbus-TCP Client	✓	✓	\checkmark	✓	\checkmark		
features	Modbus-TCP Server	\checkmark	✓	\checkmark	\checkmark	\checkmark		
	Modbus-RTU Master	✓*	✓	✓*	\checkmark	\checkmark		
	Modbus-RTU Slave	✓*	\checkmark	✓*	\checkmark	\checkmark		
	SoftMotion (PLCopen compliant + CAM editor)	-	-	~	~	-		
	CNC (G code)	-	-	-	✓	-		
	CPU redundancy	-	-	-	-	\checkmark		
	Ethernet port	2 ports	3 ports	2 ports	3 ports			
	SD memory card slot	-	✓	-	✓	\checkmark		
Standard input output interface	RS-485 Serial comm. port	-	✓	-	✓	\checkmark		
	USB host (USB Memory)	✓	✓	\checkmark	✓	\checkmark		
	USB device (CODESYS protocol)	✓	✓	\checkmark	✓	\checkmark		
Realtime clock		Built-in RTC (deviation ±60 s/month at 25 °C)						
Battery (option fo	or RTC)	HX-BAT (for RTC)						
Maintenance fun	ctions		Self-diagnosis (CPU error	; Watch-dog timer error, M	emory/Battery error, etc.)			
* EH-SIO serial mo	dule required							

5



Standard Features of all Models

Less maintenance costs

Battery-less design

Non-volatile memory is used for programming memory & data memory. The CPU can record manufacturing data without optional batteries to protect the data from sudden power failures.

Fan-less design

Control user access

- Login authentification

- User & group control

- Setting access authority

The CPU has no mechanical parts which need to be replaced.

Less costs for software development

- CODESYS globally accepted, standardized programming software
- Easy to use for PLC beginners, computer system engineers etc.
- Variable names can be commonly used between PLC, HMI and SCADA

CODESYS

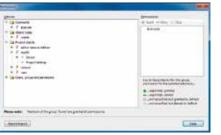
Data Protection

- Block unauthorized access
 - Detect/Protect unauthorized external access
 - Block unauthorized remote login connection
 - Prevent malicious data hacking

Online user registration



Access permission



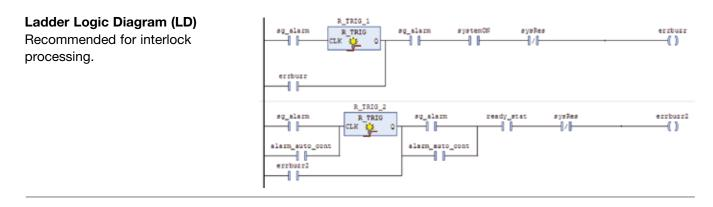
User management

Currently Report in users which also Units	
* S new Bissener of englished	0.144
+ C (art)	G. inpert.
ER encode of prior tarest	inf the
+ 8 Lord 182 Lorder of proc Sect	(* 3.00
Groups :	
🕈 🏙 Aller Christeller	Q125.
S hes stor nerder "stref"	(C.Ineth.
S he ar helde log 2	10 20
1 fem uner territer fam 7	· Inte



5 programming languages

- Advanced programming visualization (easy to read & understand)
- Flexible memory allocation (no need to allocate work memory address)
- Optimal language selection based on process requirements possible
- Library function which enables easy re-use of user programs





GVL.ent _____ ED ____ EN ENO _____ GVL.ent

Function Block Diagram (FBD)

Graphical language easy to track command & data transfer between each function.

Structured Text (ST)

Ideal for programs having branch, repeat and calculation processes.

1	count_M3:=count_M3+1;
2	L2_wait_time (IN:=FALSE, PT:=T#3.65);
	L2_wait_time (IN:=TRUE);
: 4	FOR 1:=0 TO count_T DO
6	Kl_temp[i]:=Bl_init: //Reset B1
6	END_FOR
7	IF count_Nmax <24 THEN
	WHILE vxccunt<10 DO
9	Timax:=125; //Max.=125 digC
10	BID WHILE
11	END IF
12	Bl00status: =FALSE; //B100 complete

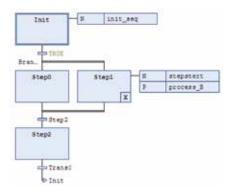
Instruction List (IL)

Memonic language. Best for the use of short programs and high speed calculation.

LD	sg_alarm
OR (TON_1.0
ANDN	doorclose
AND	alw d open
)	
AND	ready_start
OR	lampcheck
ST	spare5
CAL	R_TRIG_1(
	CLK:= sg_alarm)
LD	R TRIG 1.0
OR	errbuzr
AND	sg alarm

Sequential Function Chart (SFC)

Easy to show state transition.





Features of Full Function Model

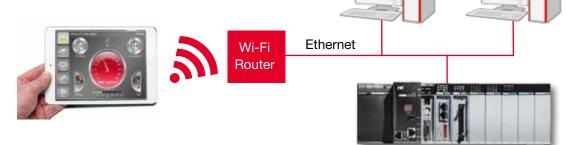



Large size data logging (SD Card) Removable SD Card provides a secure and simple way to maintain large data volumes for data logging up to 32 GB.

Web visualisation (Monitoring via Web Browser)

Easy remote access to the controller's web server to monitor the application status without preparing a customized HMI. Potential cost reduction for hardware and on site resources through off site monitoring.

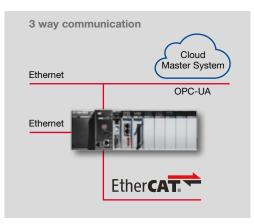
- Web server function prepared as standard
- No requirement of customized HMI
- Availability of monitoring via standard web browser
- Remote maintenance, diagnosis and control can be also achieved



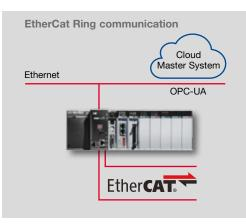


3 Ethernet ports as standard

- Various communication modes between master, controller and slave units by one CPU
- Depending on its connection combination, various topologies are possible



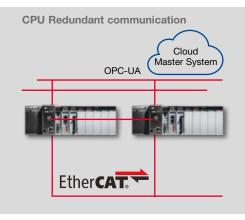
Full Function Model/Motion



Full Function Model

Redundant Model

- CPU redundancy by direct Ethernet based connection between 2 redundant CPU's
- Applications which require high availability can be realized
- Local and remote I/O can be used and will be controlled by the active CPU
- Continuous checking of active and stand-by CPU
- Additional 2 LAN ports are available for general purpose such as EtherCAT or communication to OPC clients



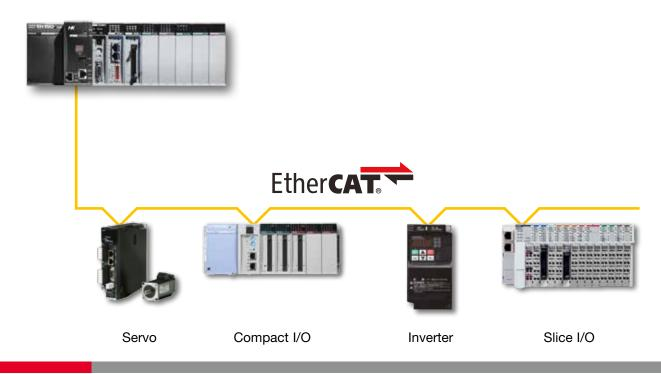
Redundant Model



Motion Model HX-CP1S08M CNC Motion Model HX-CP1H16M

PLCopen based Motion control function block

- Position, velocity & acceleration control for simple single axis or for synchronized control of multiple axes, using graphical editor prepared for electronic cam function
- Motion simulation with a virtual axis function
- Motion and logic on one CPU
- LAN port supports motion functionality
- A variety of slaves such as inverters or remote I/O may be controlled via EtherCAT
- On CNC Motion Model, a SoftMotion CNC package is available with multi axes coordinated functions for CNC & robots





Function blocks for PLCopen based motion control

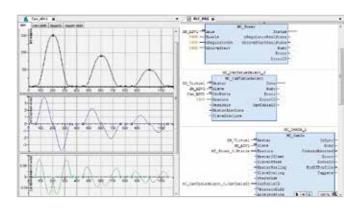
In addition to PTP position control in single axis use, interpolation and synchronized control of multiple axes, the HX Series enables speed and torque control in combination with feedback data.



Motion control applicable for PLCopen standard Single Axis Part I and II Master/Slave Axis (e.g. MC_CamIn, MC_GearIn, MC_Phasing etc.)

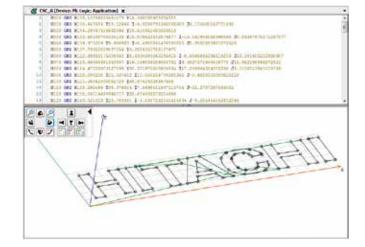
CAM editor

Create cam table using the CAM editor



CNC (G code), available on CNC Motion Model only

 Trajectory control by G code. Possible to read out coordinates from DXF files. Examples: X-Y table, Multiple joint robots, Tripod robots



HX Series Module List

Item	Model	Specification	Item	Model	Specification	
Davies and the state	HX-PSA	AC power supply 100–240V, output DC 5V, 3.8A, external DC 24V, 0.4A		EH-AX44	12 bit analogue input, 4–20 mA, voltage 0–10V, each 4 channel	
Power supply modules	HX-PSD	DC power supply 24 V,		EH-AX8V	12 bit analogue input 8 ch., voltage 0 to +10V	
Base racks		output DC 5V, 4A, 24V – 0.2A		EH-AX8H	12 bit analogue input 8 ch., voltage -10 to +10V	
	EH-BS3A	Base / Expansion rack with 3 I/O slots		EH-AX8I	12 bit analogue input 8 ch., current 4–20 mA	
	EH-BS5A	Base / Expansion rack with 5 I/O slots		EH-AX8I0	12 bit analogue input 8 ch., current 0–22 mA	
	EH-BS6A	Base / Expansion rack with 6 I/O slots	Analogue input	EH-AXH8M	14 bit analogue input 8 channel,	
	EH-BS8A	Base / Expansion rack with 8 I/O slots	modules	EH-AXG5M	0-22 mA, 4-22 mA, -10 to +10V, 0 to 10V Insulation, 16 bit analogue input 5 channel, 0-22 mA, 4-22 mA, -10 to +10V, 0 to 10V	
	EH-BS11A	Base / Expansion rack with 11 I/O slots				
	EH-XD8	8 points, DC 24V input, removable terminal block		EH-PT4	4 channel RTD (Pt 100/Pt 1000) input, signed 15 bit	
	EH-XD16	16 points, DC 24V input, removable terminal block		EH-RTD8	8/6 channel RTD (Pt 100/Pt 1000) input,	
	EH-XD32	32 points, DC 24V input, connector type		511 700	signed 15 bit	
Input modules	EH-XD32E	32 points, DC 24V input, removable spring type terminal block		EH-TC8	8 channel thermocouple input module (K, E, J, T, B, R, S, N), signed 15 bit	
	EH-XD64	64 points, DC 24V input, connector type		EH-AY22	12 bit analogue output, 4–20 mA, 0 to 10V, each 2 channel	
	EH-XA16	16 points, AC 100 – 120V input, removable terminal block		EH-AY2H	12 bit analogue output 2 channel, voltage -10 to +10 V	
	EH-XAH16	16 points, AC 200–240V input, removable terminal block		EH-AY4V	12 bit analogue output 4 channel, voltage 0 to +10V	
	EH-YT8	8 points, transistor output, DC 12/24V, sink type, removable terminal block	Analogue output modules	EH-AY4H	12 bit analogue output 4 channel, voltage –10 to +10V	
	EH-YT16	16 points, transistor output, DC 12/24V, sink type, removable terminal block		EH-AY4I	12 bit analogue output 4 channel, current 4–20 mA	
	EH-YT32	32 points, transistor output, DC 12/24V, sink type, connector type		EH-AYH8M	14 bit analogue output 8 channel, 0–22 mA, 4–22 mA, 0 to 10V	
	EH-YT32E	32 points, transistor output, DC 12/24V, sink type, removable spring type terminal block		EH-AYG4M	Insulation, 16 bit analogue output 4 channel, 0-22 mA, $4-22 mA$, $-10 to +10 V$, 0 to 10 V	
	EH-YT64	64 points, transistor output, DC 12/24V, sink type, connector type		EH-CU	2channel high speed counter input, max frequency 100 kHz	
	EH-YTP8	8 points, transistor output, DC 12/24V, source type, removable terminal block			1/2 phase switchable, 4-point open collector output	
	EH-YTP16	16 points, transistor output, DC 12/24V, source type, removable terminal block	Counter modules	EH-CUE	1channel high speed counter input, max. frequency 100kHz	
Output modules	EH-YTP16S	6 points, transistor output, DC 12/24V, source type, short circuit protection, emovable terminal block			1/2 phase switchable, 2-point open collector output	
	EH-YTP32	32 points, transistor output, DC 12/24V, source type, connector type		EH-POS	1axis pulse positioning module, 400k pulse/second	
	EH-YTP32E	32 points, transistor output, DC 12/24V, source type, removable spring type terminal block		EH-SI0	Serial communication module (RS-232C/RS-422/485, Modbus protocol)	
	EH-YTP64	64 points, transistor output, DC 12/24V, source type, connector type	Communication modules	EH-RMP2	Profibus-DP master module	
				EH-RMD2	DeviceNet scanner module	
	EH-YR8B	8 points, individual relay output, AC 100/240V, DC 24V, removable terminal block	Dummy module	EH-LNK EH-DUM	CPU link module, coaxial cable Module for open slots	
	EH-YR12	12 points, relay output, AC 100/240V, DC 24V, removable terminal block				
	EH-YR16	16 points, relay output, AC 100/240V, DC 24V, 16 points/1common, removable terminal block				
	EH-YS16	16 points, triac output, AC 100/240V, removable terminal block				

Hitachi Europe GmbH, Am Seestern 18, D-40547 Düsseldorf Phone: +49(0)211-5283-0, Fax: +49(0)211-5283-649 www.hitachi-industrial.eu, info@hitachi-ds.com **I Hitachi Industrial Equipment Systems Co., Ltd., Japan**

All company and product names in this brochure are the property of the respective companies. Subject to modification/change without notice/errors and omissions excepted (E & OE). DB-HX-03/17-EN www.moon-agentur.de